




Assembly of base



To build the base use the hammer to mount the connectors to the cross tubes.



Assembly of the upper cross tube (incl. brass connection pieces)



Standpipe assembly






Fastening the wire system at the top




Fastening the wire system at the bottom



Attach the acrylic pockets to the cable system by means of the pre-mounted connectors



Insertion of posters



Mounting of acrylic U-pockets